

THE GLOBAL CHANGE:
HOW INTERNATIONAL TRADE IS
RESHAPING THE GLOBAL ECONOMY

TÜRKİYE'S LOGISTICS CAPABILITIES



AGENDA



OUTLOOK TO GLOBAL TRADE & LOGISTICS



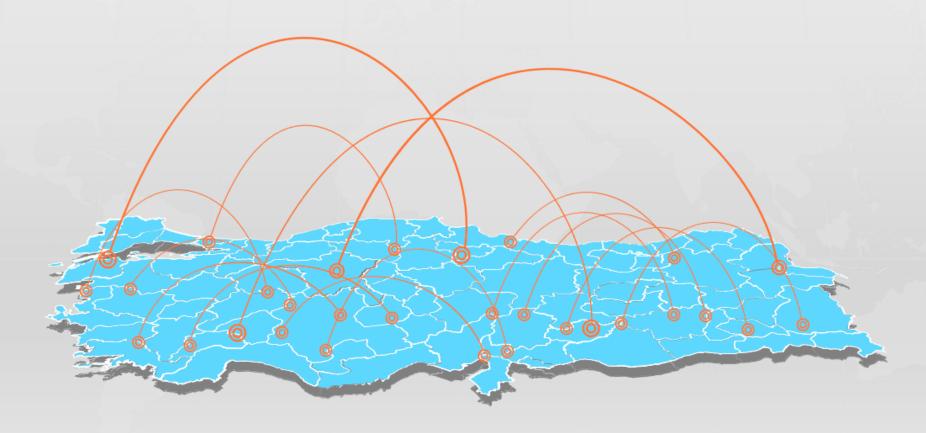
OUTLOOK TO
TRADE & LOGISTICS
IN TÜRKİYE



LOGISTICS CAPABILITIES OF TÜRKİYE



GREEN AND
SUSTAINABLE
SECTOR
DYNAMICS





5 FACTORS GLOBAL SUPPLY CHAINS ARE STRUGGLING WITH

GLOBAL OUTLOOK



Labour Unrest



Energy Shortages



The Rising Cost of Living



Extreme Weather



Geopolitical Uncertainty



TO RESOLVE THE SUPPLY CHAIN CRISIS

GLOBAL OUTLOOK



Managing Labor Shortage



Easing Transportation Jams



Prioritizing Public Health



Mitigating Geopolitical Tensions



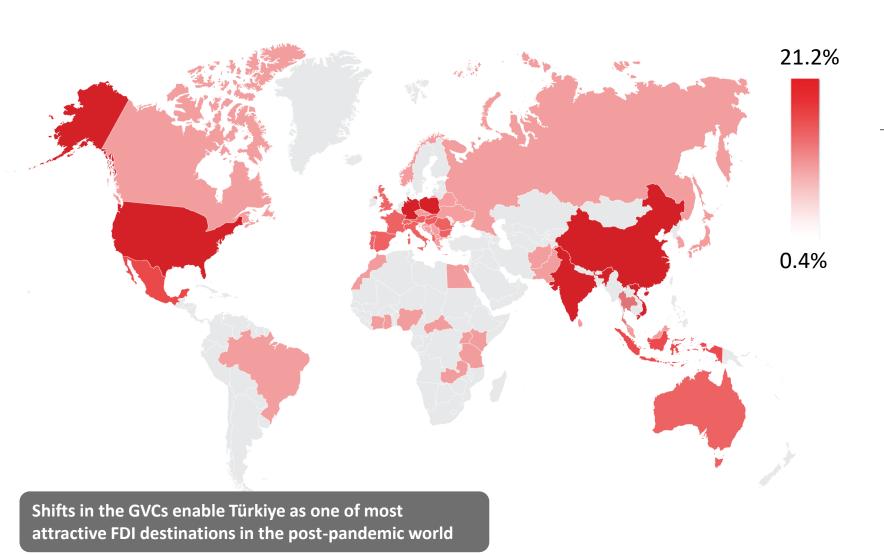
Fighting Anti-Competitive Practices



Boosting Domestic Production Through On-Shoring and Near-Shoring

THE MOST ATTRACTIVE INDIVIDUAL COUNTRIES FOR NEAR-SOURCING AND SHORING





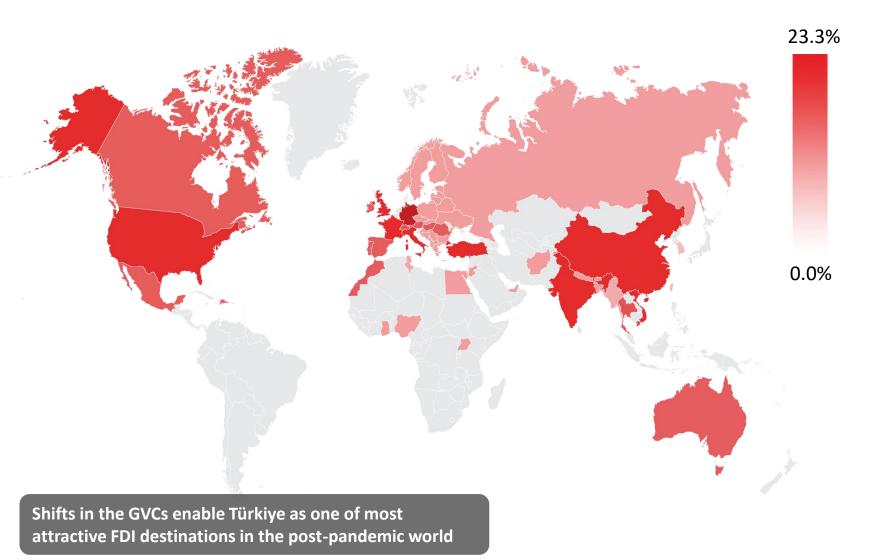
Globally attractive sourcing locations

#	COUNTRY	%
1	Vietnam	21.2%
2	India	20.7%
3	Germany	13.7%
4	Poland	13.3%
5	United States	12.4%
6	China	9.1%
7	Mexico	9.1%
8	Türkiye	9.1%
9	United Kingdom	7.5%
4.0		
10	Indonesia	7.1%
10 11		7.1% 5.8%
11		
11 12	Romania	5.8%
11 12 13	Romania France	5.8% 5.4%
11 12 13 14	Romania France Bangladesh	5.8% 5.4% 4.6%

Source: Reuters Events & Maersk, A generational shift in sourcing strategy, 2022

THE MOST ATTRACTIVE INDIVIDUAL COUNTRIES FOR NEAR-SOURCING AND SHORING



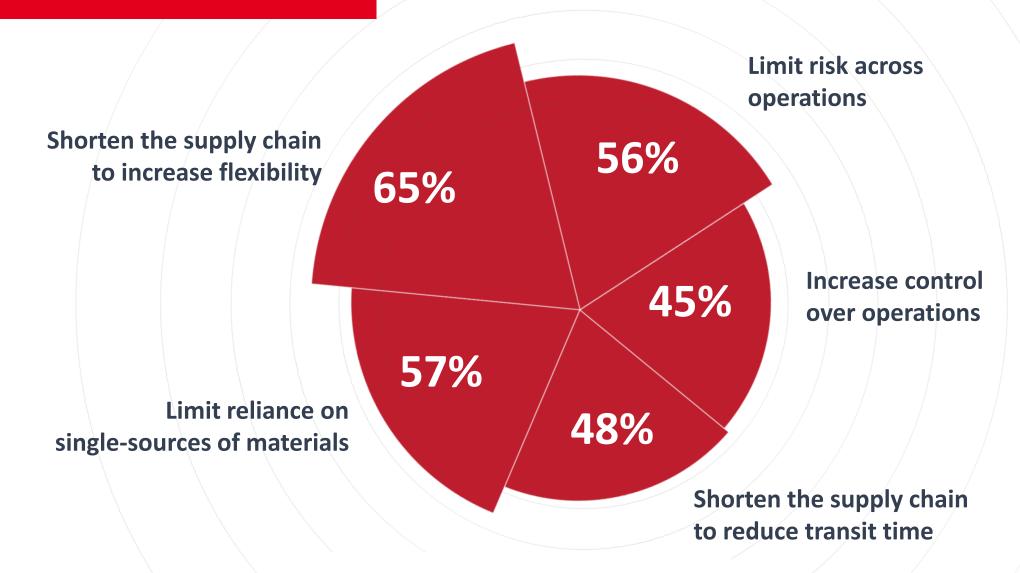


Most popular sourcing and reshoring locations for European companies

#	COUNTRY	%
1	Poland	23.3%
2	Germany	19.4%
3	Türkiye	12.4 %
4	United Kingdom	10.9%
5	United States	10.1%
6	Vietnam	10.1%
7	France	8.5%
8	Romania	8.5%
9	Czech Republic	7.8%
10	India	7.8%
11	China	7.0%
12	Hungary	7.0%
13	Italy	6.2%
14	Mexico	6.2%

SIGNIFICANT STRUCTURAL CHANGE WAS EXPECTED





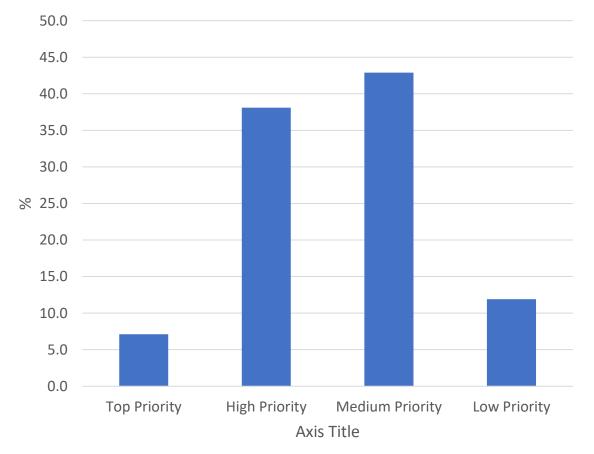
A SEISMIC SHIFT IN SUPPLY CHAIN STRATEGY



A Generational Shift in Sourcing Strategy –Survey

- Shifting Priorities: Evolving Perspectives on Manufacturing Operations
- Revolutionizing Manufacturing: 38%
 Ready for Change

How high a priority is shifting your manufacturing locations?

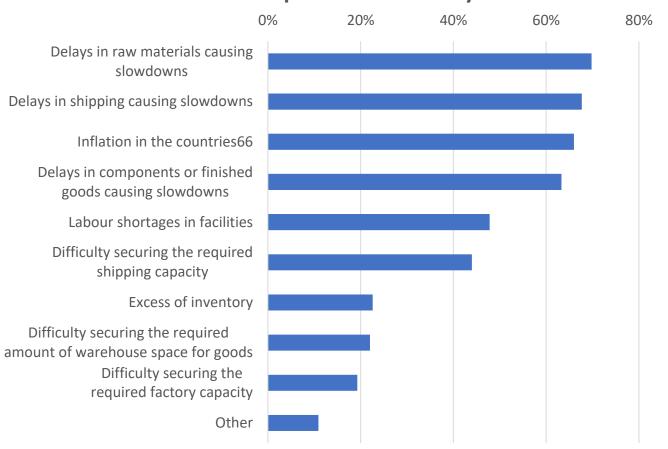


A SEISMIC SHIFT IN SUPPLY CHAIN STRATEGY



- Supply Chain Disruption: Delays at Every Turn
- Critical Challenges: Inflation, Labor, and Shipping
- Navigating Chaos: Supply Chain Logistics Challenges

What disruptions have yours or your clients' supply chains experienced recently?



Source: Reuters Events & Maersk, A generational shift in sourcing strategy, 2022

WHAT HAPPENED: GLOBALIZATION OR DEGLOBALIZATION

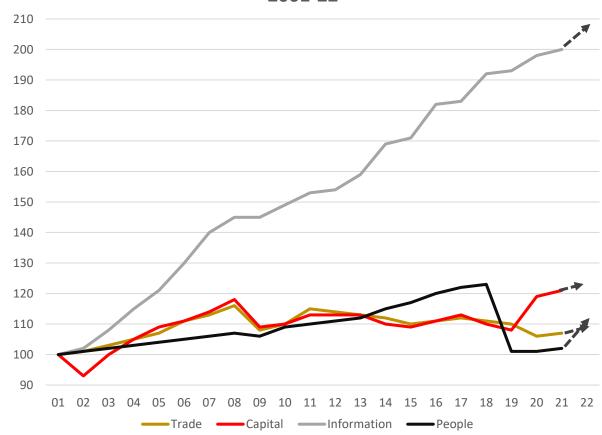
GLOBALIZATION IS RECOVERING FROM THE PANDEMIC IN A MORE ROBUST WAY THAN EXPECTED







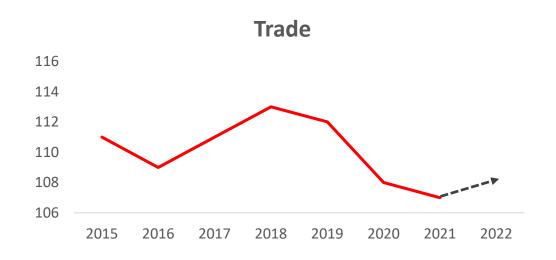
Four Pillars of Global Connectedness 2001-22'

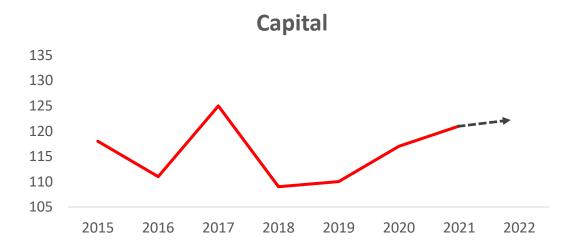


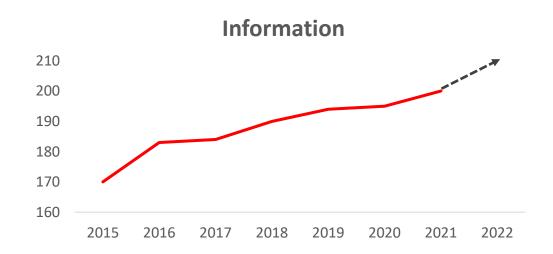
FOUR PILLARS OF GLOBAL CONNECTEDNESS

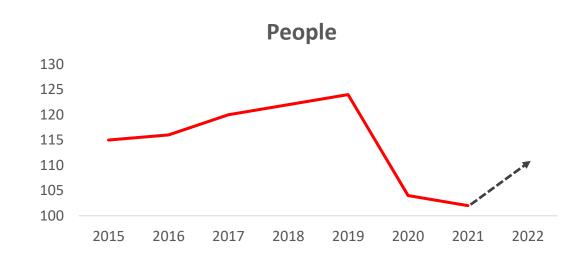
EXCEPT PEOPLE MOVEMENT ALL FLOWS QUICKLY STABILIZED







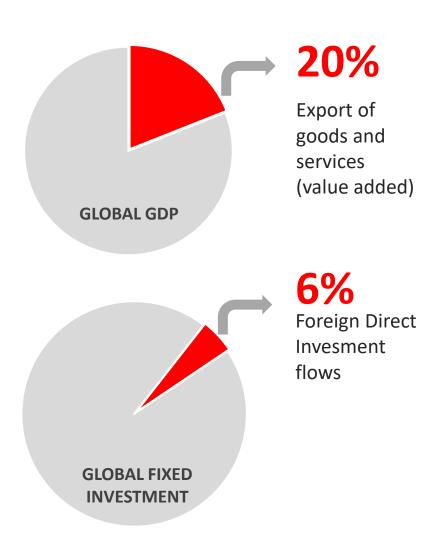


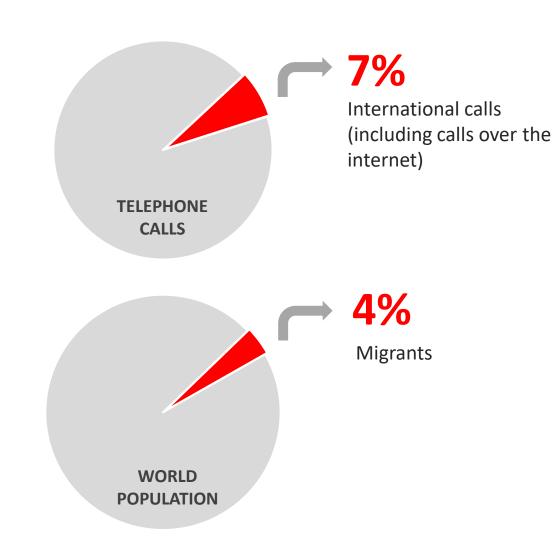


FOUR FLOWS THAT CONNECT THE WORLD

MOST FLOWS ARE DOMESTIC RATHER THAN INTERNATIONAL



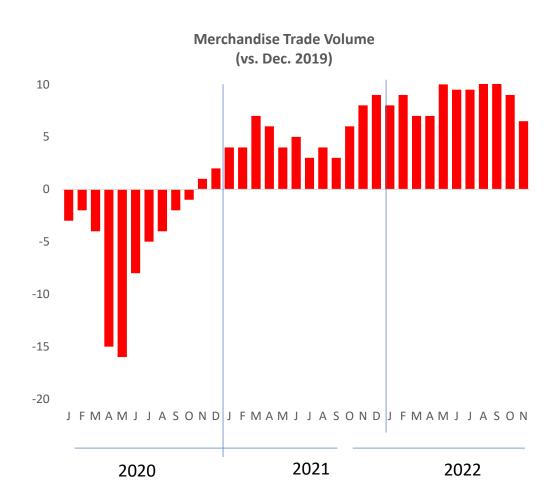


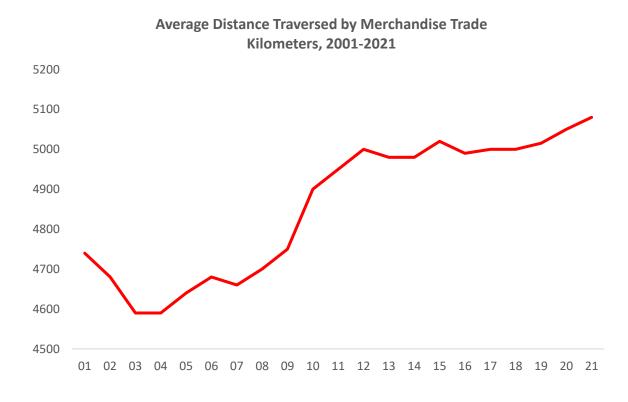


WHAT HAPPENED: WORLD TRADE ACTIVITY

DATA CLEARLY SHOWS THAT TRADE BEGUN REBOUNDING & EXCEEDING PRE-PANDEMIC LEVELS







Average Distance (KM)

Source:DHL Trade Growth Atlas 2022

AGENDA



OUTLOOK TO GLOBAL TRADE & LOGISTICS



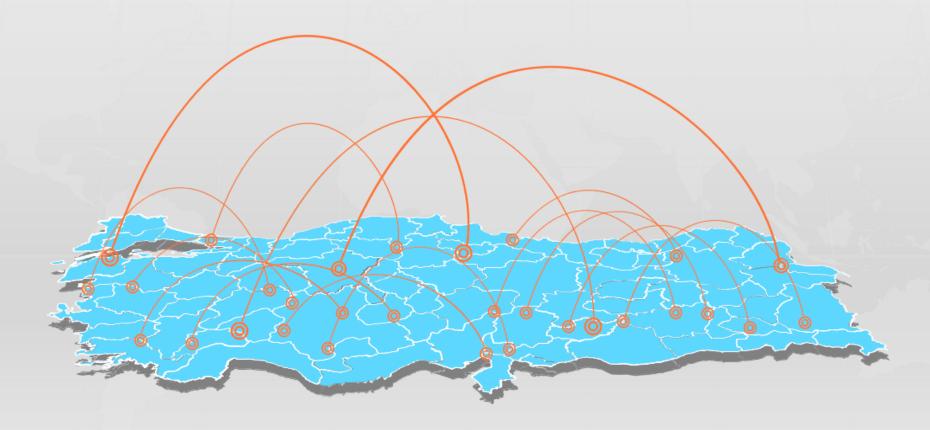
OUTLOOK TO TRADE & LOGISTICS IN TÜRKİYE



LOGISTICS CAPABILITIES OF TÜRKİYE



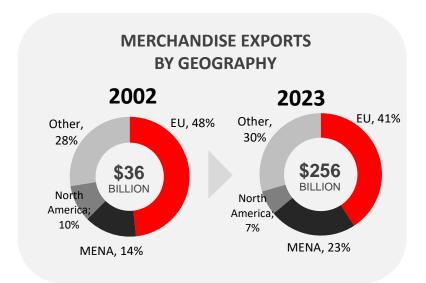
GREEN AND
SUSTAINABLE
SECTOR
DYNAMICS

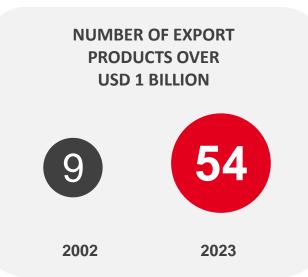


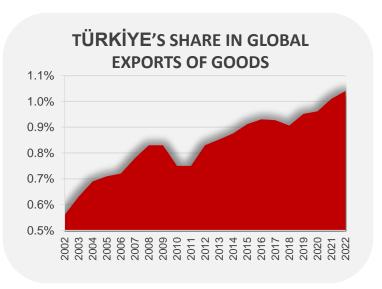
STRATEGIC LOCATION

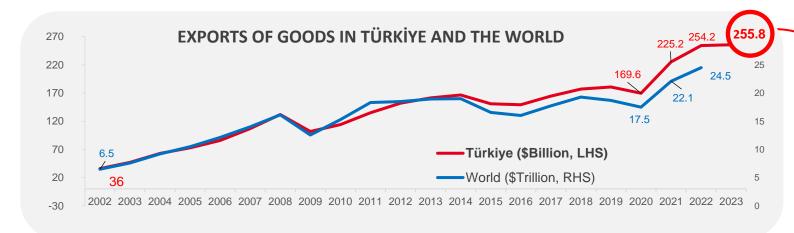
STRATEGIC LOCATION AND ENHANCED PRODUCTION CAPABILITIES ATTRACTING MULTINATIONALS TO INVEST FOR EXPORT











Türkiye Records All-Time High Exports in 2023

ANNUAL AVERAGE GROWTH OF EXPORTS (2002-2022)

C

Türkiye

The World 6.9%

10.3%

STRATEGIC LOCATION

HUB FOR MULTINATIONALS TO MANUFACTURE, EXPORT AND MANAGE



PROXIMITY TO MAJOR MARKETS

1.3 billion people and \$26T GDP in Europe, MENA and Central Asia at 4 hour flight-distance

CONNECTIVITY

Turkish Airlines connects you to 323 destinations in 127 countries

MANUFACTURING & EXPORT HUB FOR **MULTINATIONALS**

AS WELL AS MANAGEMENT HUB FOR MULTINATIONALS

Working Hours Intersect with 16 Time Zones



66 Countries



Microsoft

70 Countries



Production base for MENA



Its largest production facility worldwide



89 Countries



22 Countries



KNAUF

80 Countries



Exporting 85% of its production



Exporting 87% of its production



14 Countries



30 Countries

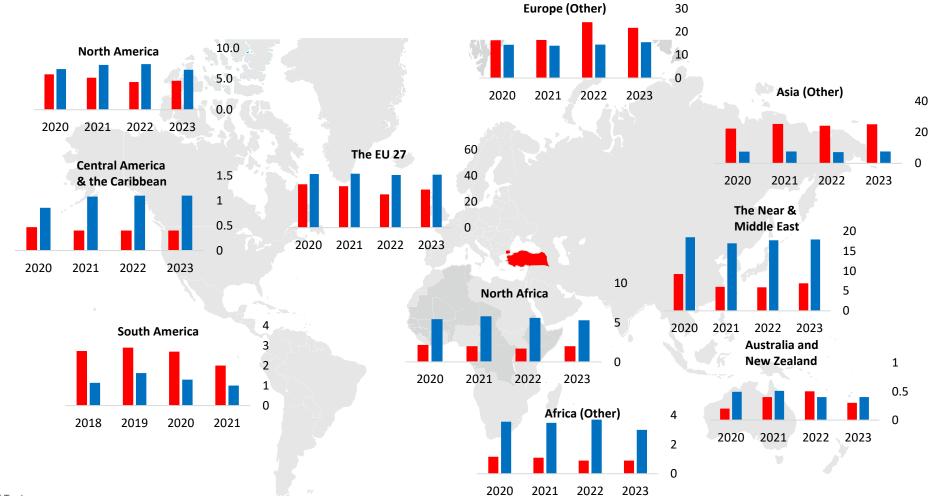


TRADE ACTIVITY WITH COUNTRY GROUPS

UPGRADED LOGISTIC INFRASTRUCTURE INCREASED FOREIGN TRADE ACTIVITIES ACROSS THE GLOBE



- Main export partners of Türkiye: Germany, the USA, the UK, Iraq and Italy.
- Main import partners of Türkiye: China, Russia, Germany, the USA and Italy.



Source: Turkstat, Ministry of Trade *Shares in Total

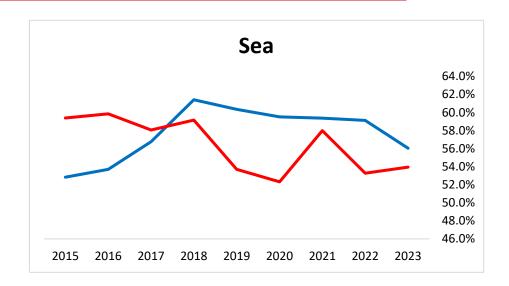
Export

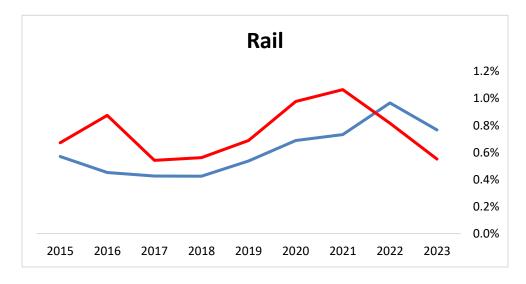
Import

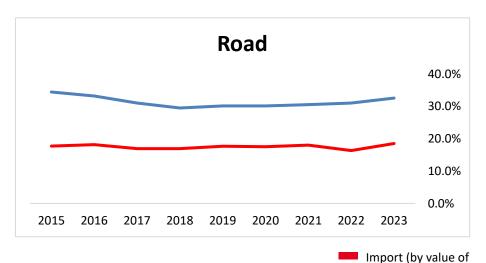
LOGISTICS ACTIVITY IN TÜRKİYE

EXPORTS AND IMPORTS BY VALUE OF GOODS AND BY MODE OF TRANSPORTATION

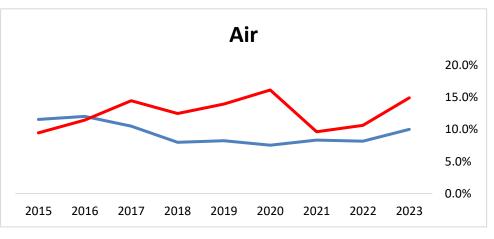








goods)



Export (by value of goods)

MAJOR PLAYERS IN LOGISTICS INDUSTRY

















































INSTITUTIONAL ACTORS IN LOGISTICS INDUSTRY





















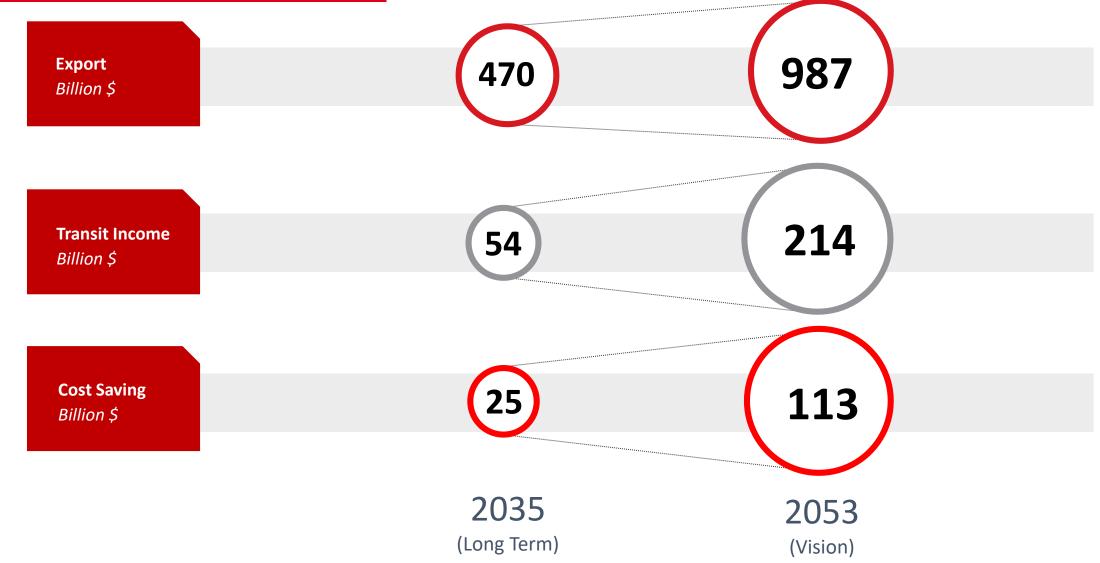




NEW LOGISTICS MASTER PLAN

SIGNIFICANT CONTRIBUTIONS IS EXPECTED FROM LOGISTICS MASTER PLAN





AGENDA



OUTLOOK TO GLOBAL TRADE & LOGISTICS



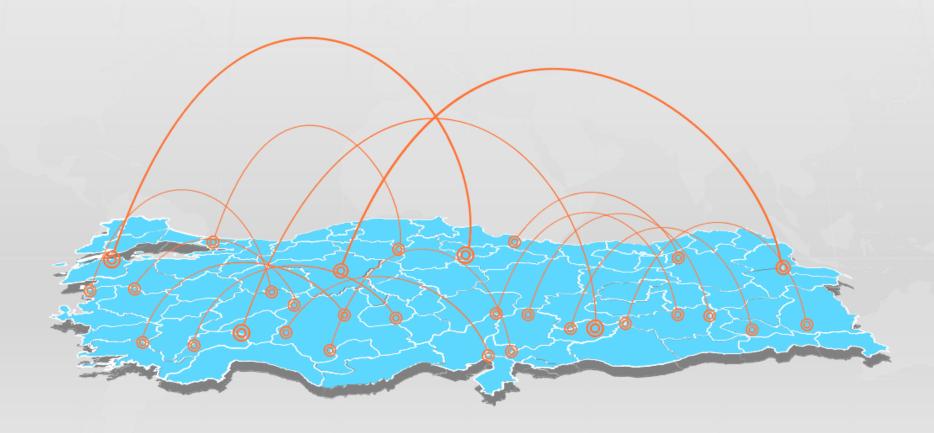
OUTLOOK TO
TRADE & LOGISTICS
IN TÜRKİYE



LOGISTICS CAPABILITIES OF TÜRKİYE



GREEN AND
SUSTAINABLE
SECTOR
DYNAMICS



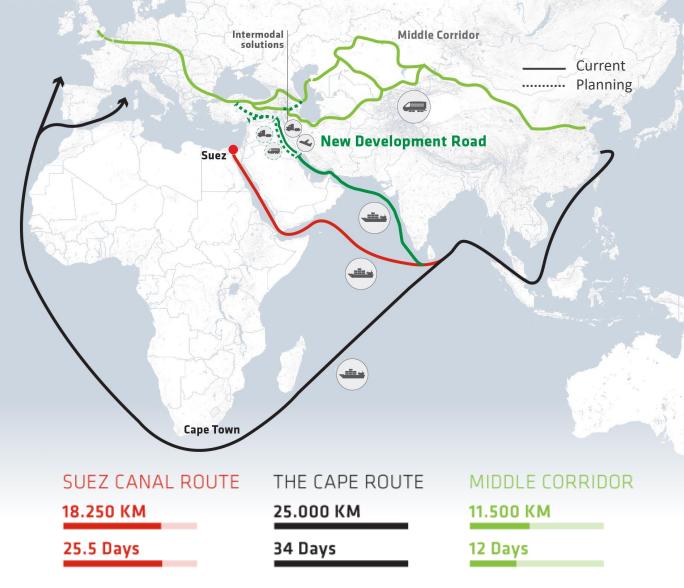
TÜRKİYE'S LOGISTICS ADVANTAGES

Drewry WCI: Shanghai to Rotterdam



TÜRKİYE; YOUR RESILIENT PARTNER, PROVIDING DIVERSE ROUTES THROUGH EVERY CRISIS

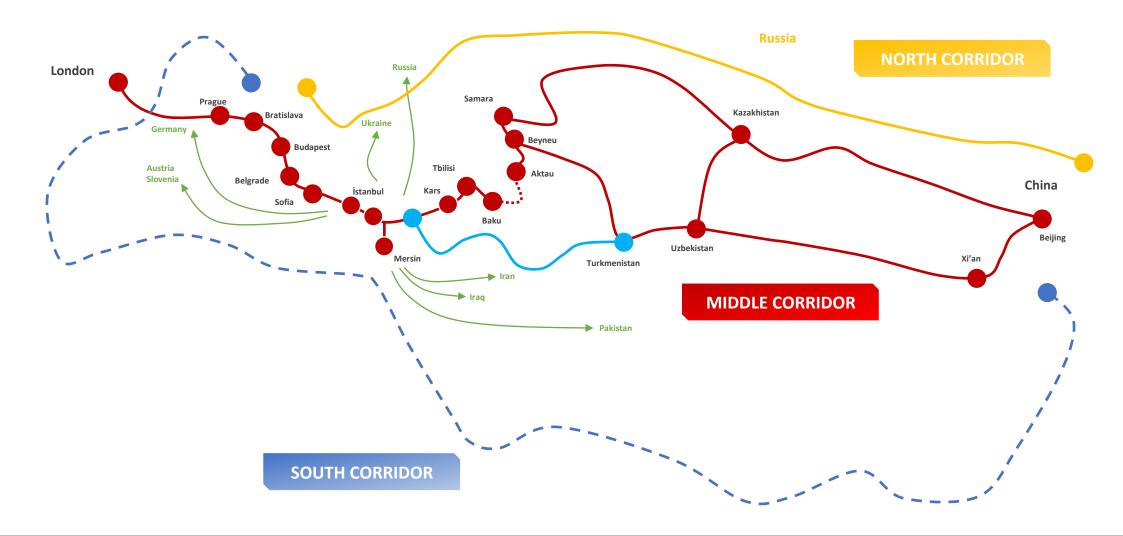




TÜRKİYE'S LOGISTICS ADVANTAGES

THE MIDDLE CORRIDOR IS MORE ECONOMICAL AND FASTER COMPARED TO THE NORTHERN CORRIDOR AS A TRADE ROUTE BETWEEN EUROPE AND ASIA





Source: Ministry of Transport and Infrastructure

TÜRKİYE'S LOGISTICS ADVANTAGES

ON 7TH NOVEMBER 2019, FREIGHT TRAIN DEPARTED CHINA AND WENT CENTRAL EUROPE BY PASSING BELOW THE BOSPHORUS VIA ISTANBUL'S MARMARAY TUNNEL FOR THE FIRST TIME





Route of First Train: China H.C. (Xi'an)-Kazakhstan-TÜRKİYE-Azerbaijan-Georgia-Bulgaria-Serbia-Hungary-Slovakia Czech Republic (Prague): 11,500 km

Source: Ministry of Transport and Infrastructure

ZENGEZUR CORRIDOR

KARS-DILUCU

RAILWAY

224 KM

New Railway Route

New Railway Route

Azerbaijan-Russia



Highways

DEVELOPMENT ROAD

DEVELOPMENT ROAD THAT WILL TRANSPORT THE CARGO COMING TO IRAQ VIA INDIA, EAST ASIA AND THE PERSIAN GULF TO EUROPE.

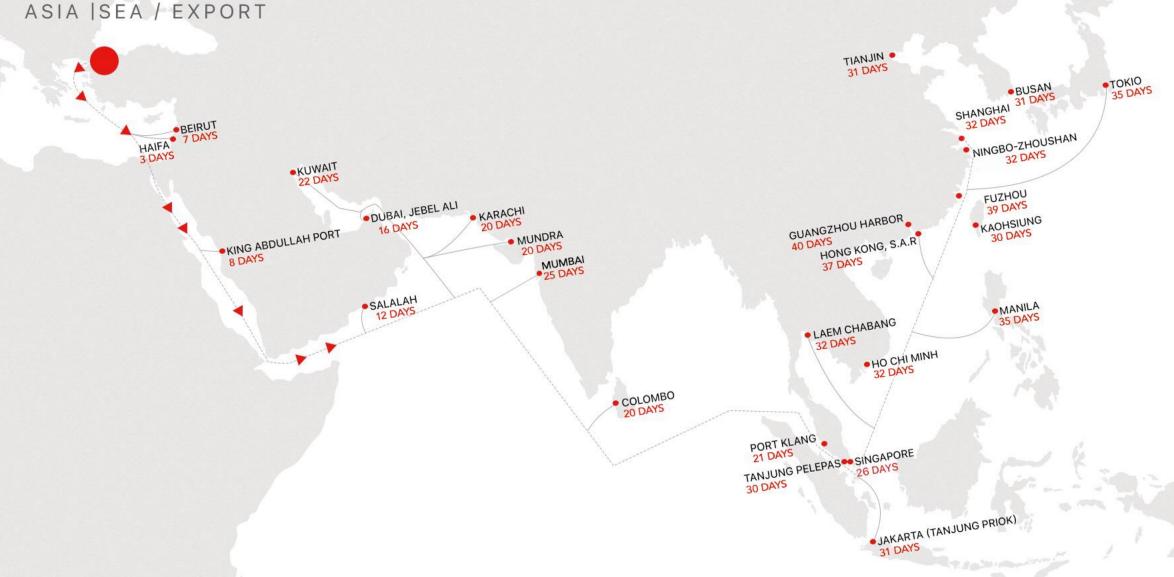




LOGISTICS CAPABILITIES OF TÜRKİYE



LOGISTICS CAPABILITIES OF TÜRKİYE





AFRICA | SEA / EXPORT





NORTH AMERICA | SEA / EXPORT





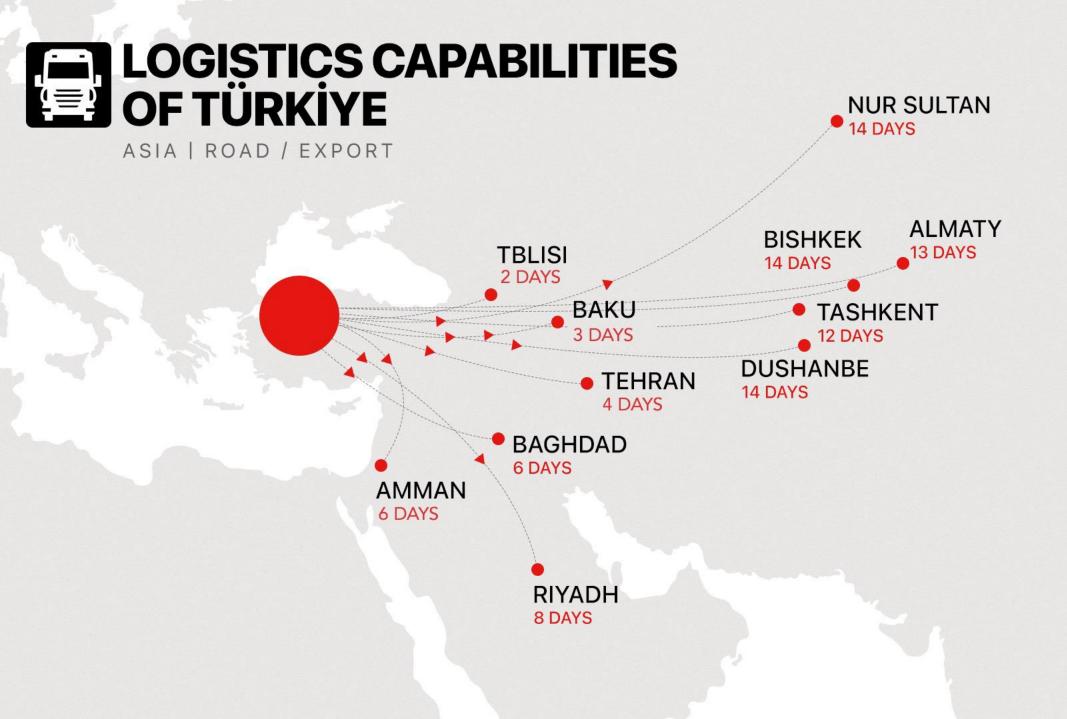


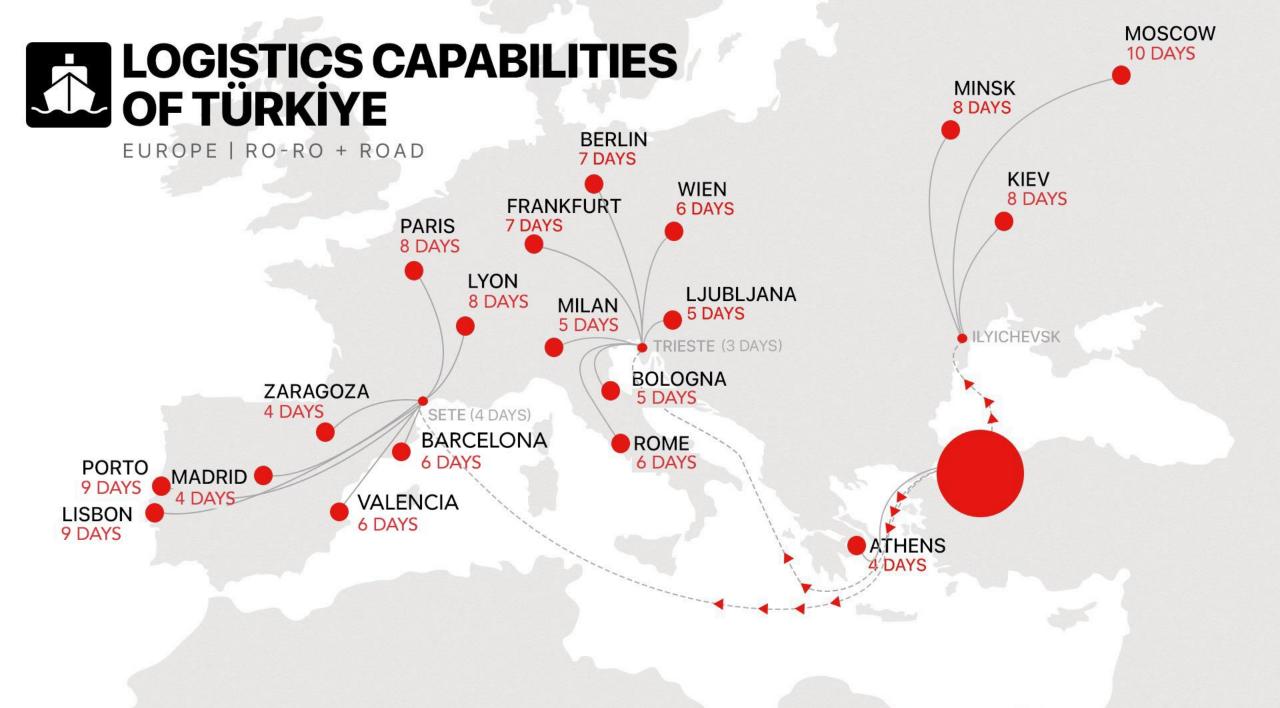
AUSTRALIA | SEA / EXPORT



LOGISTICS CAPABILITIES OF TÜRKİYE











LOGISTICS CAPABILITIES OF TÜRKİYE

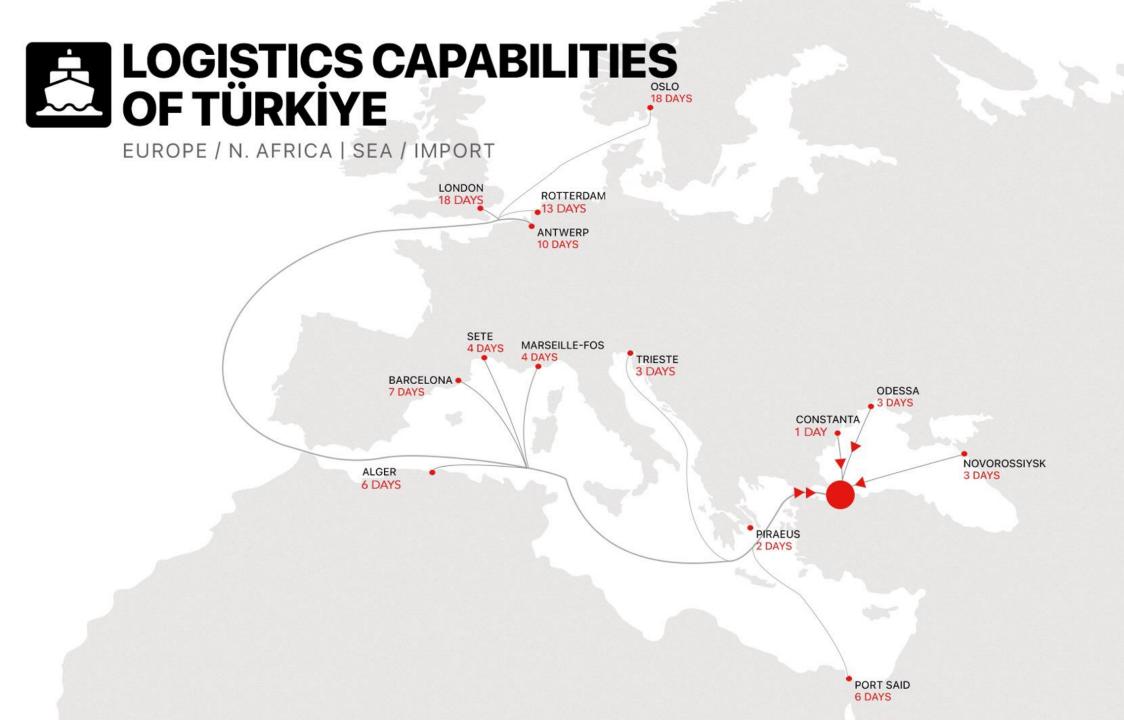
EUROPE | TRAIN / EXPORT





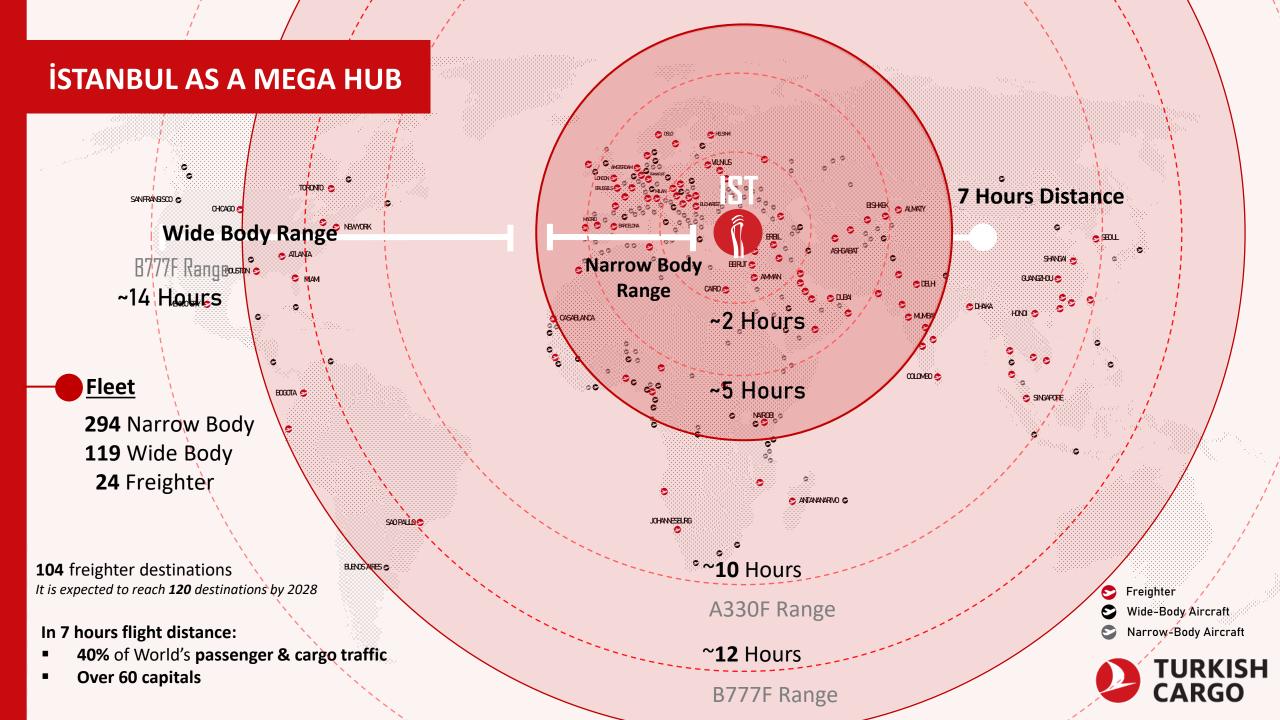












AGENDA



OUTLOOK TO GLOBAL TRADE & LOGISTICS



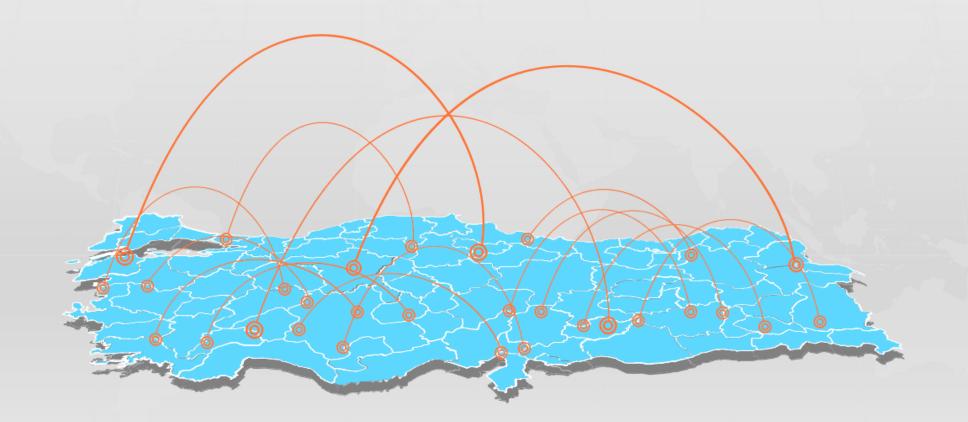
OUTLOOK TO
TRADE & LOGISTICS
IN TÜRKİYE



LOGISTICS CAPABILITIES OF TÜRKİYE



GREEN AND
SUSTAINABLE
SECTOR
DYNAMICS

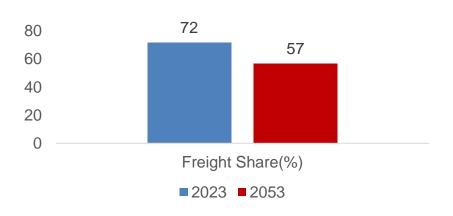


NET ZERO

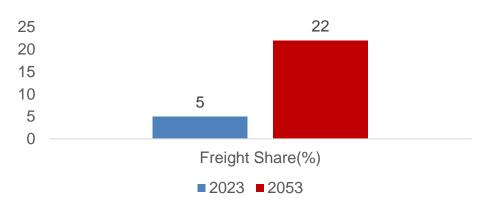
TÜRKİYE 2053 NET ZERO EMISSIONS TARGET



Share of Road in Freight Transportation



Share of Rail in Freight Transportation

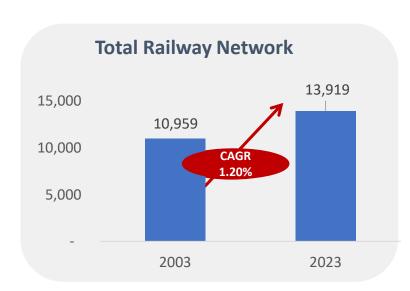


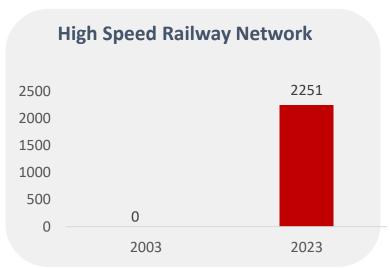


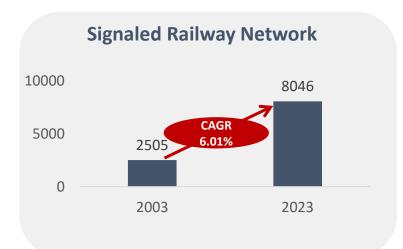
CHANNELING SOURCES TO RAILWAY SECTOR

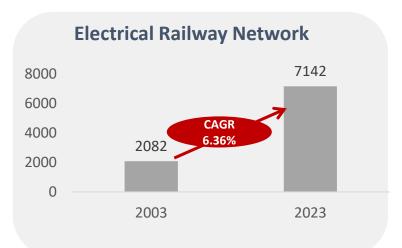
TÜRKİYE HAS DONE A LOT FOR THE PAST 20 YEARS TO UPGRADE ITS RAILWAY SECTOR




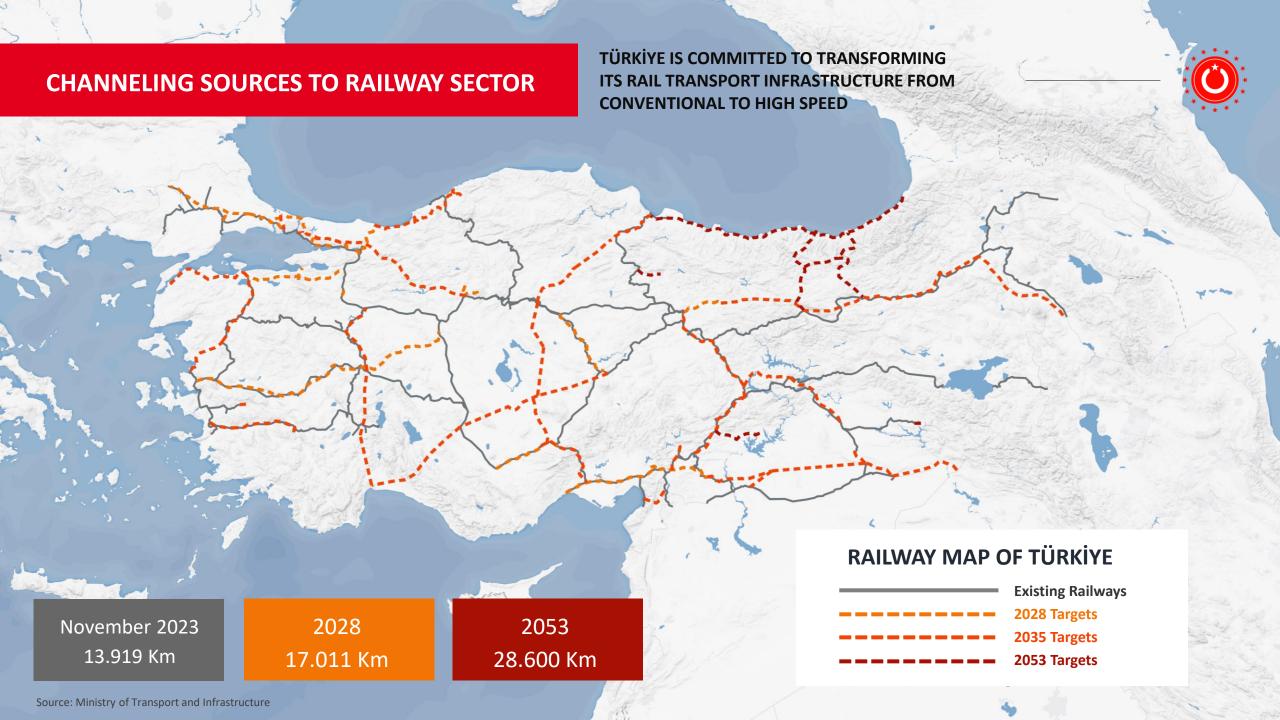












CHANNELING SOURCES TO RAILWAY SECTOR

LOGISTICS IS AN INTEGRAL PART OF TÜRKİYE'S
TRANSPORT INFRASTRUCTURE. TÜRKİYE HAS ESTABLISHED
INTERMODAL LOGISTICS CENTERS ALONGSIDE THE TRANSASIAN RAILWAY NETWORK





In Service and Completed (14)



Planned (7)



Under Construction (4)



In Tender Stage (2)



LOGISTICS CENTERS



27 logistics centers



73.2 million tons additional transport capacity



19 million m² container storage and handling area

Source: Ministry of Transport and Infrastructure

JUNCTION LINES CONNECTED TO PORTS

JUNCTION LINE INVESTMENTS CONTINUE FOR PORTS





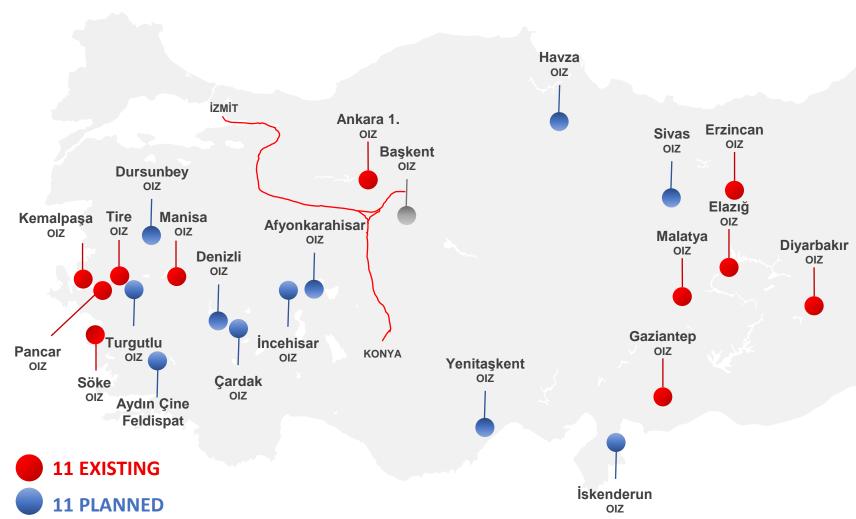
PORT CONNECTIONS								
EXISTING LINES	Km	UNDER CONSTRUCTI ON	Km	PLANNED	Km			
H. Paşa	2.5	Samsun Yeşilyurt Gelemen	6.76	Belde Port	1			
İzmir	5.3			Rota Port	1.5			
Nemport	3.4			Hatay Atakaş	3			
Bandırma	5.1			Asyaport	4			
Mersin	13.8			Çukurova Reg. and Iskenderun Gulf	36			
Samsun	14.6			Filyos Port	12			
İskenderun	19.0			İzmit Gulf Industrial Centers	10			
Derince	7.5			İzmir Çandarlı	7			
Tekirdağ	1.6							
Zonguldak	1.7							
Yılport	0.2							
Evyap	1.9							
DP World Yarımca	1.0							
Kozlu Pier	4.3							
Ekinciler Pier	3.3							
Gübretaş Pier	0.3							
İsdemir Pier	3.0							
TOTAL	88.5		6.8		74.5			

Source: Ministry of Transport and Infrastructure

JUNCTION LINES CONNECTED TO OIZS

THE SHARE OF RAILWAYS IN COMBINED TRANSPORTATION APPLICATIONS IS INCREASED WITH THE JUNCTION LINES CONSTRUCTION IN ORGANIZED INDUSTRIAL ZONES, WHICH HAVE A HIGH SHARE IN FREIGHT TRANSPORTATION





EXISTING LINES	КМ	UNDER CONSTRUCTION LINES	KM	PLANNED LINES	КМ
Ankara 1. OIZ	8.6	Başkent OIZ	3.75	Havza Oız	3.45
Pancar OIZ	1.25			Sivas 2.OIZ	1
Tire	0.62			Yenitaşkent Oız	16
Kemalpaşa	27.8			İskenderun Oız	4.2
Manisa	7.6			Afyonkarahisar Oız	12
Erzincan Oız	9.11			İscehisar Oız	12
Elazığ Oız	1.41			Çardak Oız	2.3
Diyarbakır Oız	4			Denizli Oız	1
Malatya Oız	0.87			Aydın Çine Feldispat Oız	7
Gaziantep (Başpınar) OIZ	9			Turgutlu OIZ	1.5
Söke (OIZ)	1.27			Dursunbey OIZ	4
	71.5				64.45

TOM

1 UNDER CONSTRUCTION

SHOWCASE

TURKISH CARGO HAS BEEN SELECTED AS THE BEST AIR CARGO BRAND IN EUROPE IN THE FIELD OF SUSTAINABILITY



Turkish Cargo has made the choice of environmentally-friendly containers for the transport of the temperature-sensitive cargo. Thanks to such containers, temperature-sensitive cargo is shipped without carbon emission and within the desired temperature range from the point of origin to the destination in an environment friendly way.



SHOWCASE

SUSTAINABLE AND GREEN LOGISTICS







Omsan Logistics won the Gold award with its "Green and Integrated Logistics Services" and the Silver award with its "Multimodal and Sustainable Logistics Solutions"





TRABZONPORT was chosen as "Europe's Best Employer"





ATA Freight, was awarded a Bronze Recognition for its Sustainability Rating from EcoVadis.

TÜRKİYE'S LOGISTICS ADVANTAGES

TÜRKİYE'S COMPETITIVE ADVANTAGES IN THE GREEN DEAL PERIOD





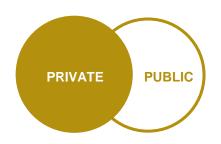
Growing infrastructure investments

Türkiye to be *more lucrative* location for three reasons

INVEST IN TÜRKİYE

ASSIST YOU BEFORE, DURING AND AFTER YOUR ENTRY INTO TÜRKİYE





PRIVATE SECTOR APPROACH
WITH PUBLIC SECTOR CAPABILITIES



A GOVERNMENTAL AGENCY REPORTING TO THE PRESIDENT



ACTING AS YOUR SOLUTION PARTNER



General & customized business information & Sectoral analysis & reports



Site selection support to find appropriate location/land for your investment



Arrangements of meetings with governmental bodies and other stakeholders



Aftersales



Facilitating your investment at all stages



Matchmaking with local partners & establishing business linkages



Project launch & Press release Services



Facilitating your visit to TÜRKİYE



invest.gov.tr







